T1850/T1850C Features

The Toshiba T1850 and T1850C are among the lightest and most advanced portable computers available. Utilizing advanced technology and high speed components, the T1800 Family offers excellent display legibility, battery operation, and IBM PC/AT compatibility.

The T1850 and T1850C units consists of the following features: 80386SX-25 with a 32-bit microprocessor, operating at 12.5 or 25 MHz. 4 MB of Standard Random Memory. Optional 2, 4, or 8 MB expansion cards can be installed, thus expanding RAM Memory to a maximum of 12 MB. An optional 80387SX-25 Numeric Data Processor (NDP) can be installed in the built-in socket located on the bottom of the computer. The T1850 uses a high resolution Liquid Crystal Display (LCD), and the T1850C uses a Super Twisted Nematic (STN) color display which displays up to 512 colors. The T1800 Family internal display controllers support Video Graphics Adapter (VGA) functions on the internal/external display devices. ☐ The 3.5 inch internal Floppy Disk Drive (FDD) supports both 1.44 MB Doublesided, High-density, Double-track (2HD) Floppy Disks and 720 KB Doublesided, Double-density, Double-track (2DD) Floppy Disks. The integrated 2.5 inch 80 MB and 120 MB Hard Disk Drives (HDDs) provide non-volatile storage for software and data. ☐ The 82/84-key keyboards have full-sized keys, a numeric key pad overlay, cursor and page control. The keyboards support software that uses the industry-standard 101/102 key keyboard. The universal auto-sensing AC Adapter supplies power to operate the computers and recharge their batteries. The adapter can operate from a range of 100 to 240 volts. Optional power cords support various international AC power configurations. The PS/2 mouse connector can be connected to the T1800 Family's standard 9pin, RS232-C serial port. A selectable Centronics-compatible parallel port connects the T1800 Family to optional parallel devices. ☐ The Toshiba AutoResume feature stores data configurations in the backup RAM when the power is turned off. The Real Time Clock (RTC) IC chip and battery continuously update the date and time. The RTC battery keeps the system configuration even when the T1850/ T1850C is off.

System Unit Block Diagram

Figure 1 is a block diagram of the T1800 Family system unit.

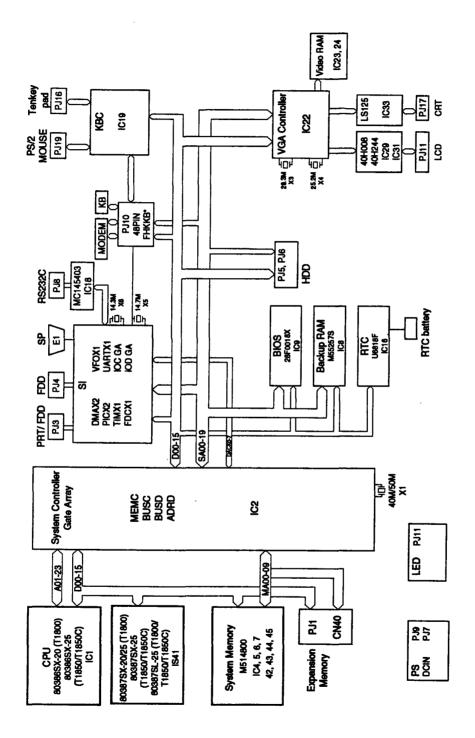


Figure 1 Block Diagram

The T1850/ major comp		d diagrammed in Figure 1 is composed of the following			
۵	Memory				
	Standard RAM: BIOS ROM	4 MB 128 KB (96 KB are used) This ROM contains the Initial Reliability Test (IRT), the Basic Input/Output System (BIOS), and video BIOS.			
	Backup RAM: Video RAM:	32 KB 256 KB			
	Optional memory	y cards expand memory to a maximum of 12 MB.			
	The Super Integration	on (SI) T9901 chip contains the following components:			
	Two Direct	Memory Access Controllers (DMACs): 82C37A			
	Two Progra	mmable Interrupt Controllers (PICs): 82C59A			
	One Program	mmable Interval Timer (PIT): 82C54			
	• One Serial	Input/Output controller (SIO): TC8570			
	• One Floppy	Disk Controller (FDC): TC8568			
	One Input/Compared to the compared to the	Output Controller			
	One Input/Control	Output Driver			
	System Controller C	Gate Array			
	The gate array	has the following circuits:			
	Memory corBus control				
	Bus driver Address dec				
۵		codei			
u	Oscillators (OSC):	NGC (V1)			
		Hz OSC (X5) used for the COM			
	 24 MHz OS 	IHz OSC (X2) used for the KBC IC (X6) used for the FDC and VFO			
-		C (X3), and 25.175 Mhz OSC (X4) used for the video			
u	·	troller (KBC): M37452M4			
_		ck (RTC): MC146818AF			
	VGA Controller				
	The VGA contr	roller includes a Digital Analog Controller (DAC).			

2.5-inch Hard Disk Drives

The T1850/T1850C's 80MB and 120MB (formatted) Hard Disk Drives (HDDs) are random-access, nonvolatile storage devices. They have a non-removable 2.5-inch magnetic disk and mini-winchester type magnetic heads.

The HDD is shown in Figure 2, and specifications are described in Table 1.

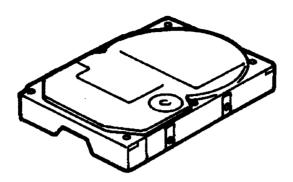


Figure 2 2.5-inch HDD

Table 1 T1850/T1850C 2.5-inch HDD specifications

ITEM	80 MB	120 MB	
ITEM	CP-2084	MK2124FC	
Storage Capacity (MB) Formatted	85.4	130.1	
Number of Disks	2	2	
Data Heads	4	4	
Data Surfaces	4	4	
Track per Surface	1,097	1,155	
Sectors per Track	38 (+1)	55 (+1)	
Bytes per Sector	512	512	
Access Time (ms)			
Track to Track Average	5 19 40	5 17	
Maximum Rotation Speed (rpm)	3,486	36 3,200	
Data Transfer Rate (bps) To/From Media	1.5 M	6.5 M	
Interleave	1:1	1:1	
Recording Method	2-7 RLL; 1-7 RLL	1-7 RLL	

T1850/T1850C Liquid Crystal Displays

The T1850/T1850C Sidelit Liquid Crystal Displays (LCDs) contain an LCD module, a Fluorescent Lamp (FL), and an FL inverter board.

LCD Modules

The T1850/T1850C sidelit LCDs support 640x480 pixels with Video Graphics Array (VGA). The T1850 has 64 levels of gray at a resolution of 320x200. The T1850C is a Super Twisted Nematic (STN) color LCD and displays up to 512 colors.

Both LCDs receive vertical and horizontal synchronizing signals, 8-bit data signals (a 4-bit upper data signal and a 4-bit lower data signal), and shift clock for data transmission from the VGA Controller. All signals are CMOS-level compatible.

The LCDs are shown in Figure 3, and the specifications are described in Table 2.

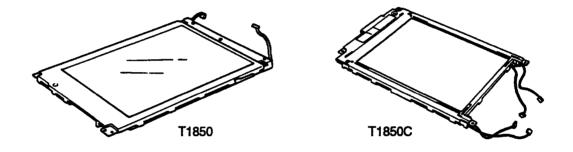


Figure 3 T1850 and T1850C Sidelit LCDs

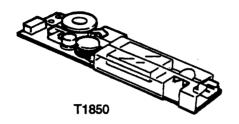
Table 2 T1850/T1850C Sidelit LCD specifications

*****		Specifications			
ITEM		T1850	T1850C		
Resolution	(dots)	640 x 480	640 x 480		
Dot Dimension	(mm)	0.27(W) x 0.27(H)	0.28(W) x 0.28(H)		
Dot Pitch	(mm)	0.30(W) x 0.30(H)	0.30(W) x 0.30(H)		
Display Area	(mm)	196.0(W) x 147.6(H)	196.0(W) x 148.0(H)		
Contrast		17:1	10:1		
FL Current	(mA)	3.5 (Fix)	5.0		
FL Frequency	(KHz)	30.5	47		

FL Inverter Boards

The T1850/T1850C Fluorescent Lamp (FL) Inverter Boards supply high frequency current needed to illuminate the LCDs' fluorescent lamps.

The FL inverter boards are shown in Figure 4, and the specifications are described in Table 3.



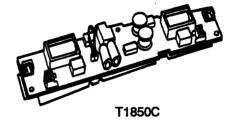


Figure 4 T1850 and T1850C FL Inverter boards

Table 3 T1850/T1850C FL inverter specifications

ITEM			Specifications			
			T1850		T1850C	
Input	Voltage	(V)	5	(DC)	9.6	(DC)
	Power	(W)	1.7		7	
0	Voltage	(V)	715	(ms)	1,100	(ms)
Output	Current	(mA)	3.5	(ms)	5.0	(ms)
	Frequency	(KHz)	30.5 KHz		47 KHz	